LUTRONIC

ACTION II

Petite Lady™



Petit Lady™ with ACTION II

Post-delivery alterations and natural aging may negatively affect the vulvovaginal condition, quality of life, and sexual gratification of the affected female.

ACTION II Petit LadyTM encompasses all of the treatment procedures for a variety of gynecological indications.

The ACTION II "Petit Lady" procedure is not a laser vaginoplasty (laser assisted vaginal surgery with a CO₂ or diode laser), but is a non-invasive non-surgical procedure.

Precise and controlled tissue ablation and minimal coagulation are induced by the Er:YAG energy. As the reepithelization of the vaginal mucosa is faster than any other laser, the ACTION II aesthetic intervention offers a safe and non-invasive alternative for gynecologists and patients.

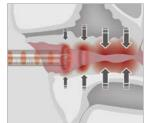
The unique dual mode automatically combines the multiple micropulses and long-pulse modes at one time. This new treatment approach enables a deeper secondary thermal effect and the controlled heating of the target mucous membrane of the vaginal wall. The patented design of the intravaginal scopes provides a more efficient and comfortable procedure.

PROVIDE THE RESULTS YOUR PATIENTS DEMAND



PETIT 360° VAGINAL TIGHTENING

The gentlest ablation and photothermal effect with unique multiple micropulses delivered precisely to the vaginal mucosa stimulates collagen remodeling and tightens the vaginal canal to achieve a younger and healthier vaginal state.







Petit 360° handpiece provides 360° laser energy delivery with a single pass

PETIT 90° STRESS URINARY INCONTINENCE

This non-surgical approach through the vaginal canal with the Petit 90°handpiece offers an enhanced thermal and shrinkage effect to tighten up the endopelvic fascia, ligament and mucosal tissue of the anterior vaginal canal to improve urinary incontinence.







For further information, please visit www.petitlady.net

UNIQUE DUAL MODE Automatic Dual Pass Technique

Maximize clinical efficacy: achieve precise epithelium ablation and photothermal effect with multiple micropulses, which is automatically followed by the nonablative 1000 ms long pulse mode to stimulate collagenesis of the vaginal mucosa.

HISTOLOGY OF THE VAGINAL WALL

The epidermal mucosal component is thicker, denser and more cellular with less keratin. The lamina propria shows a much more dense arrangement of connective tissue. Taken together, these findings suggest tightening and firming of the vaginal wall.

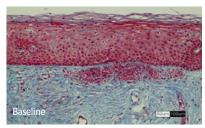
1st Step: Multiple micropulses

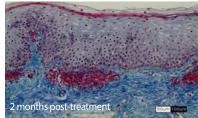


2nd Step: Single longpulse



Elastica van Giesen stain X 100, Age: 38 years





Courtesy of Dr.Min Seok Lee, Gynecologist, Sophie-Marceau Women's Clinic S.Korea

PETIT LADY™: MULTIPLE TREATMENT OPTIONS

Tighten Expanded/Relaxed Vaginal Canal Vulvo – Vaginal Rejuvenation

- » Post-delivery Vaginal Alterations
- » Atrophic Vaginitis
- » Vaginal Relaxation Syndrome
- » Vestibule & Introitus Tightening
- » Total Vaginal Tightening
- » Sexual Gratification Improvement
- » Stress Urinary Incontinence
- » Vaginal Dryness
- » Burning Sensation
- » Pigmented Vulva
- » Stretch Marks
- » Additional Aesthetic Procedures

"Petit Lady is particularly recommended for menopausal patients, because the mechanism of laser remodelling not only rejuvenates the condition of the vagina but also enhances sexual gratification and better quality of life."

Hyung Keun Lee, MD, PhD.,

Chief director of RIZ Laser Cosmetic Vaginal Surgery Center, Korea

WHY ACTION II?

- Highly precise procedures with specially designed accessories
- Variety of gynecological indications and aesthetic approaches
- · Gentle, fast, low risk, high safety, rapid recovery and minimal downtime are attractive to patients
- Proven reliability

SYSTEM SPECIFICATIONS

Laser Type		Er:YAG 2940 nm
Operating Mode	Dermatology	Normal Mode LongPulse Mode Fractional Mode
	Gynecology (Petit Lady)	Multiple Mode LongPulse Mode Dual Mode
Beam Profile		Top Hat
Pulse Width		Normal Mode: 250 µs LongPulse Mode: max 1000 ms
	Petit H/P	360°
	Petit n/P	90°
Handpiece	Fractional H/P	12 mmØ, 9x9 mm
	Zoom H/P (Optional)	1 ~ 7 mmØ
	Shining Peel H/P (Optional)	14 mmØ
Handpiece Auto Sensing		Yes
Pulse Rate		Single, 1, 2, 5 and 10 Hz
User Interface		8 inch LCD Display / Touch screen
Memory		"Shining Peel" & 8 point
Aiming Beam		Diode 655 nm (Red), 1 mW, Adjustable Brightness
Dimensions (mm) / Without Arm		872 (H) x 656 (L) x 295 (W)



Lutronic Corporation

Lutronic Center, 219 Sowon-ro, Deogyang-gu, Goyang-si, Gyeonggi-do, KOREA TEL. +82 31 908 3440 - FAX. +82 1600 3660 - office@lutronic.com

ACTIONII-BR-4100153900-INTL

riyadh +966 11 465 0371 qassim +966 16 326 5404 kuwait +965 2 225 0206 beirut +961 1 998 189

+966 12 639 8200 khamis mushait +966 17 237 0072 +973 1733 1046 amman +962 6 553 9977

dubai

+966 14 813 2302 +971 4 451 4455 +974 4441 6893 others countries +971 4 451 4455

+966 13 894 5051 abu dhabi +971 2 674 6493 +968 24 297 816

ACTIONI